

User Manual JOFRA STS-150 A

...because calibration is a matter of confidence











User manual JOFRA STS-150 A

© Copyright 2012 AMETEK Denmark A/S



1.0	Gen	eral information	4	
2.0	Safety instructions5			
3.0	Introduction7			
4.0	Functionality8			
	4.1	Functional description	8	
	4.2	Connections	8	
	4.3	Serial number	10	
5.0	Оре	eration	11	
	5.1	Operation area	11	
6.0	Mai	ntenance	12	
7.0	Тес	chnical specifications	13	

This manual is only effective for the following products:

JOFRA STS-150 A 912 (90°) JOFRA STS-150 A 915 (90°) JOFRA STS-150 A 935 (90°) JOFRA STS-150 A 966 (90°)

The products are manufactured by:



AMETEK Denmark A/S Gydevang 32-34 3450 Allerød - Denmark

TEL: +45 48 16 80 00 FAX: +45 48 16 80 80



Read this manual carefully before using the sensor!

In order to avoid any personal injuries and/or damage to the sensor all safety instructions and warnings must be observed.



Warning

- Do not use in hazardous area.
- Handle carefully.
- Never exceed temperature range



Caution...

- When measuring temperature in fluids (e.g. at re-calibration) the enclosed protection tube must be used.
- The probe must **always** be protected against any mechanical damage.
- The probe must **never** be exposed to mechanical shock effects.

- Avoid thermal shock
- Any bending of the probe may cause permanent damage
- **Never** use power or tools to place the probe.

3.0 Introduction

The JOFRA STS-150 A probes are specially designed for fast and traceable calibration and temperature measuring with your JOFRA equipment and are ready for use.

Please read this manual carefully before use, to obtain maximum value of your calibration system.



Warning

- Do not use in hazardous area.
- Handle carefully.
- Never exceed temperature range

4.1 Functional description

The sensors can be used for measuring temperatures in the range :

- -90°C to 125°C / -130°F to 257°F (912)
- -25°C to 155°C / -13°F to 311°F (915)
- 0°C to 350°C / 32°F to 662°F (935)
- 0°C to 660°C / 32°F to 1220°F (966)

The JOFRA STS-150 A probes may be supplied with certificates for a limited temperature range.

The resistance of the JOFRA STS-150 A probe is converted to temperature according to ITS-90 (calculated coefficients specific for the probe is stated on the certificate).

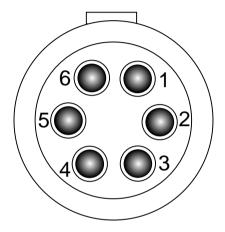
4.2 Connections

The pin-layout is as follows:

```
Pin 1 : RTD I-
Pin 2 : RTD S-
Pin 3 : RTD S+
Pin 4 : RTD I+
Pin 5 : Memory GND
```


Pin 6 : Memory I/O

The figure below is shown from the connector side of the probe connector.



4.3 Serial number

The serial number is placed on the probe as shown on the figure below:

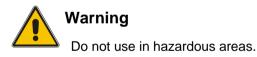


5.1 Operation area

All the probes are intended for use in areas, which meet the following operating conditions:

Probe connector

and cable	:	-20°C to 70°C (-4°F to 158°F)
Storage temp.	:	-20°C to 70°C (-4°F to 158°F)
Humidity	:	0% to 90% RH
Protection class	:	IP 50



The probe does not require specific maintenance before or after use. The user may carry out the following procedure himself:

Cleaning the probe : Use alcohol or water and a soft cloth.



Caution...

- The probe must **always** be protected against any mechanical damage.
- The probe must **never** be exposed to mechanical shock effects.
- Avoid thermal shock
- Any bending of the probe may cause permanent damage

7.0 Technical specifications			
Sensor type STS-150 A	:	Platinum sensor Pt100. $\alpha = 0.00385$	
Probe length			
(912)	:	210/193 mm (90° angle)	
(915)		(8.27/7.60 in) 180/163 mm (90° angle) (7.09/6.42 in)	
(935)		165/148 mm (90° angle) (6.50/5.83 in)	
(966)		(0.30/5.83 in) 201/183 mm (90° angle) (7.91/7.20 in)	
Temperature range			
(912)		-90°C to 125°C / -130°F to	
(915)		257°F -25°C to 155°C / -13°F to 311°F	
(935)		0°C to 350°C / 32°F to 662°F 0°C to 660° / 32°F to 1220°F	
(966)		0 C 10 000 / 32 F 10 1220 F	
Accuracy			
Repeatability	:	0.004°C (0.007°F)	
Hysteresis ¹⁾		0.01°C @ 0°C (0.02°F@32°F)	
128166 01	20	12-11-12 13	

Stability ²⁾	:	typ. 0.016°C @ 0°C (0.029°F@32°F)
Self heating effect	:	0.06°C/mW / 0.11°F/mW
Diameter		OD4 mm
Immersion depth		
(912/915/935)	:	60 mm (2.36 in)
(966)	:	100 mm (3.94 in)

Media compatibility : INCONEL 600

1)When used in the range -90°C to 125° C / -130°F to 257° F (STS-150 A 912), -25°C to 155° C / -13°F to 311° F (STS-150 A 915), 0°C to 350° C / 32° F to 662° F (STS-150 A 935) or 0°C to 660° C / 32° F to 1220° F (STS-150 A/B 966).

2)Stability when exposed to maximum temperature for 100 hours. Stability will depend on actual use of the probe.

Response time	:	
(912/915/935)	:	$\tau(50\%) = 7$ sec. $\tau(90\%) = 18$ sec.
(966)	:	$\tau(50\%) = 8 \text{ sec.}$ $\tau(90\%) = 26 \text{ sec.}$
Recommended meas. current	:	1 mA

Connection

(912/915/935)	:	Cable with REDEL connector
(966)	:	LEMO plug with build in memory is standard

Certificate:

If the STS-150 A reference probe is supplied with a certificate, the calibration is carried out as recommended below according to the ITS 90 temperature scale.

The STS-150 A type 912 probe is as standard calibrated in the range : -90°C to 125°C (-130°F to 257°F).

The STS-150 A type 915 probe is as standard calibrated in the range : -25°C to 155°C (-13°F to 311°F).

The STS-150 A type 935 probe is as standard calibrated in the range : 0°C to 350°C (32°F to 662°F)

The STS-150 A type 966 probe is as standard calibrated in the range : 0°C to 660°C (32°F to 1220°F)

It is recommended to calibrate in minimum 3-6 calibration points (depending on the temperature range) above 0°C and in minimum 2 calibration points beneath 0°C.

AMETEK Calibration Instruments

is one of the world's leading manufacturers and developers of calibration instruments for temperature, pressure and process signals as well as for temperature sensors both from a commercial and a technological point of view.

JOFRA Temperature Instruments

Portable precision thermometers, Drv-block and liquid bath calibrators: 5 series, with more than 25 models and temperature ranges from -90° to 1205°C / -130° to 2200°E. All featuring speed, portability, accuracy and advanced documenting functions with JOFRACAL calibration software.

JOFRA Pressure Instruments

Convenient electronic systems ranging from -25 mbar to 1000 bar (0.4 to 15.000 psi) - multiple choices of pressure ranges, pumps and accuracies, fully temperaturecompensated for problem-free and accurate field use.

JOFRA Signal Instruments

Process signal measurement and simulation for easy control loop calibration and measurement tasks - from handheld field instruments to laboratory reference level bench top instruments.

JOFRA / JF Marine Instruments

A complete range of calibration equipment for temperature, pressure and signal, approved for marine use.

FP Temperature Sensors

A complete range of temperature sensors for industrial and marine use.

M&G Pressure Testers

Pneumatic floating-ball or hydraulic piston dead weight testers with accuracies to 0.015% of reading.

M&G Pumps

Pressure generators from small pneumatic "bicycle" style pumps to hydraulic pumps generating up to 1,000 bar (15,000 psi).



TEST & CALIBRATION INSTRUMENTS

UK AMETEK Calibration Instruments Tel +44 (0)1243 833 302 jofra@ametek.co.uk

France AMETEK S.A.S. Tel +33 (0)1 30 68 89 40 general.lloyd-instruments@ametek.fr

Germany AMETEK GmbH Tel +49 (0)2159 9136 510 info.mct-de@ametek.de

Denmark AMETEK Denmark

Tel +45 4816 8000 iofra@ametek.com

USA

AMETEK Mansfield & Green Tel +1 (800) 527 9999 cal.info@ametek.com

India AMETEK Instruments India Pvt Ltd. Tel +91 22 2836 4750 jofra@ametek.com

www.jofra.com

Singapore

AMETEK Singapore Pte Ltd Tel +65 6484 2388 iofra@ametek.com

China

AMETEK Inc. - Shanghai Tel +86 21 5868 5111

AMETEK Inc. - Beijing Tel +86 10 8526 2111

AMETEK Inc. - Guangzhou Tel +86 20 8363 4768 jofra.sales@ametek.com.cn

Information in this document is subject to change without notice. ©2012 by AMETEK, Inc., www.ametek.com. All rights reserved.